-1-\_\_\_

1......

# **Keep it simple** at high speed



2 mm/0.08"



BÖWE SYSTEC



1 channel







46,000 sheets/h



1-\_\_\_\_

1-1-1-

# **Unbeatable speed** Impressively low cost

Small, fast, chic and very attractively priced: Turbo Black. As the smallest and, with speeds of up to 26,000 envelopes per hour, fastest in its class, it is the ideal entry-level machine in the high-performance segment. Because Turbo Black exclusively processes by assembling after folding, it is ideally suited for jobs with low page count. Depending upon the application, Turbo Black is available in four standardized configurations.



Equipped with **standard components** of the mature and market proven Turbo series, Turbo Black ensures simple handling and efficient processing with maximum integrity



In spite of the extremely small footprint Turbo Black has the capabilities of a high-performance system



The low investment cost also makes Turbo Black the perfect solution for small companies





configurations

Depending upon the material to be processed, the Turbo Black is available in four different infeed channel

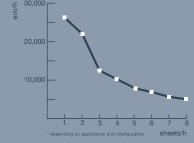
BÖWE SYSTEC



Minimization of changeover times and increase of productivity through **BIPS** 

#### BÖWE SYSTEC 49





# **Proven technology**

in the smallest space

# **Concentrated Power**

Moderate investment

Equipped with standard components of the mature and proven Turbo series, the Turbo Black combines simple handling and efficient processing – with maximum integrity. Despite its small footprint, Turbo Black has the capabilities of a high-performance system and can handle the majority of applications incurring in a mailroom. With a throughput of up to 26,000 envelopes per hour Turbo Black delivers impressive performance on an extremely small footprint. The standardized concept of the Turbo Black allows for an unbeatable purchase price.



As a special model of the Turbo 8G, the Turbo Black offers the same processing safety and integrity in addition to equally impressive levels of availability, productivity and ease of use. At the same time, Turbo Black concentrates on the essentials and is thereby able to offer smaller companies extremely high levels of performance at an unbeatable price.







Optimal price-performance ratio:

- > Proven Turbo technology
- > High-performance inserting system with up to 26,000 envelopes per hour
- With approximately 12 m<sup>2</sup> it has the smallest footprint in comparison with other suppliers
- > Processing of continuous forms or cut-sheet paper
- > 1-up and 2-up processing
- > Ideal for jobs with low page count per envelope
- > Assembling after folding
- > Upgrade packages for assembling before folding
- > Suitable for more complex applications
- > Optimal for smaller companies
- > Security and integrity within the whole production process

BÖWE SYSTEC 2013/2014

Options for Inserting and Card Mailing

Mailing

Self.

Sorting

Software

# **High-performance standards**

for individualized requirements

Depending on the type of material to be processed, the Turbo Black is available in four standard infeed channel configurations. Then there are four individual enclosure feeders as standard, the powerful inserting module of the latest Turbo 8G as well as the corresponding envelope feeding and stacking components.



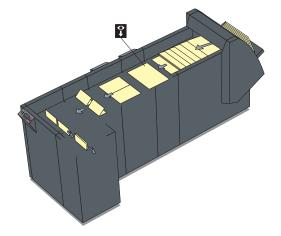
### **Configuration I:**

### Documents from the infeed channel

- > Continuous forms
- > Pinfeed
- > 2-up
- > Up to 44,000 sheets/h
- > Width net: 148 mm 220 mm (per column 2-up)
- > Height net: 3.5" 16"
- > Paper weight: 70 160 g/m<sup>2</sup>

### **Configuration II:**

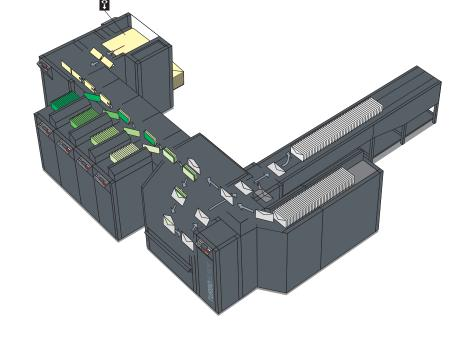
- Documents from the infeed channel
- > Continuous forms
- > Pinless
- > 2-up
- > Up to 39,000 sheets/h
- > Width net: 148 mm 220 mm (per column 2-up)
- > Height net: 3.5" 16"
- > Paper weight: 70 160 g/m<sup>2</sup>



### **Configuration III:**

### Documents from the infeed channel

- > Cut-sheet processing
- > 2-up
- > Up to 44,000 sheets/h
- > Width gross: 210 mm 430 mm
- Width net: 148 mm 215 mm (per column 2-up)
- > Height gross: 8" 14" Height net: 4" - 14"
- > Paper weight: 70 160 g/m<sup>2</sup>



BÖWE SYSTEC 2013/2014

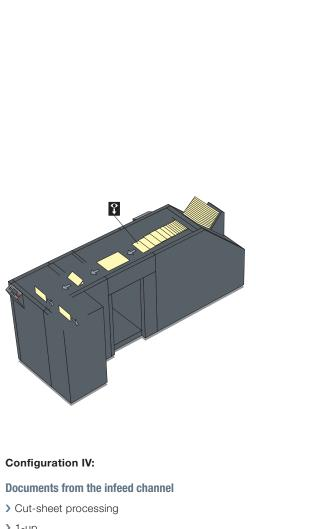
Card Logistics and Mailing

Options for Inserting and Card Mailing

Mailing

Self-

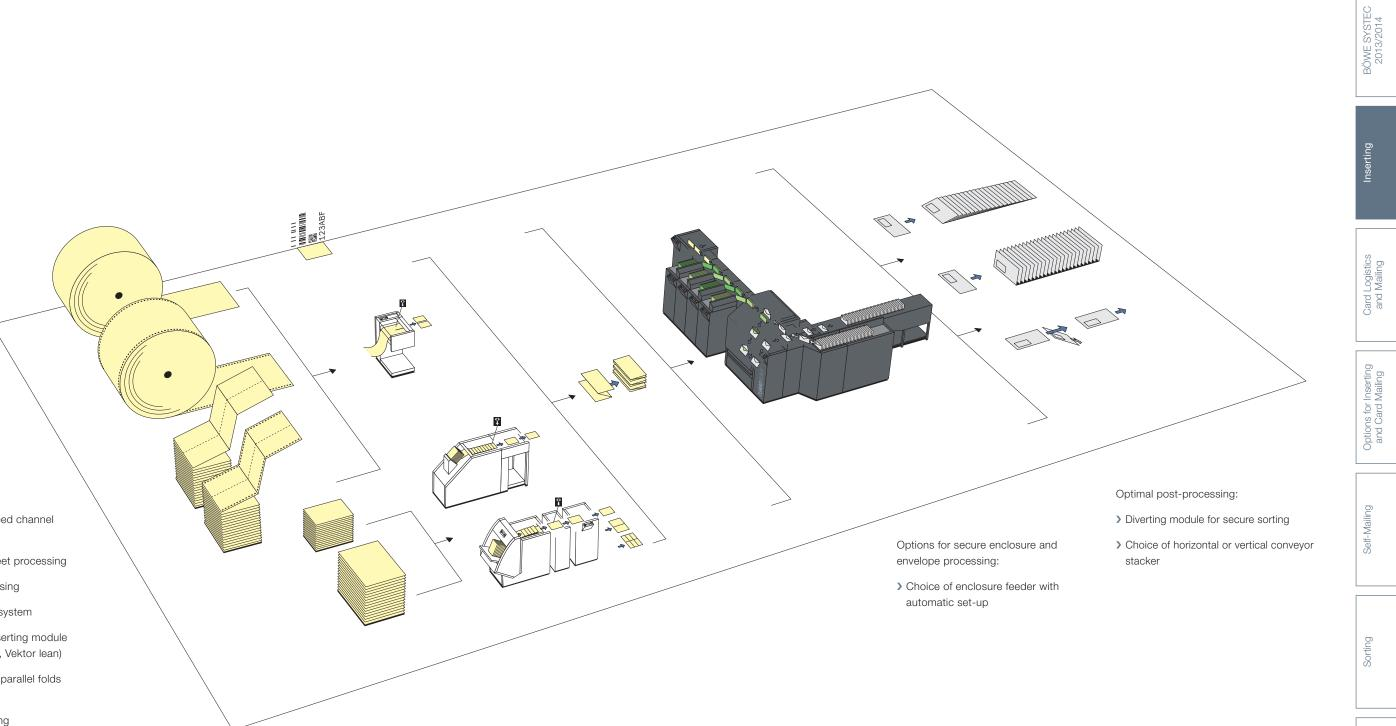
Sorting



- **>** 1-up
- > Up to 22,000 sheets/h
- > Width: 148 mm 220 mm (1-up)
- > Height: 6" 14"
- > Paper weight: 70 160 g/m<sup>2</sup>

Input variations:

- > Four standardized infeed channel configurations
- > Continuous or cut-sheet processing
- > 1-up and 2-up processing
- > Double-blade cutting system
- Optional reading in inserting module (Barcode, Data Matrix, Vektor lean)
- > Z, C, single or double parallel folds possible
- > Assembling after folding
- > Upgrade packages available for assembling before folding

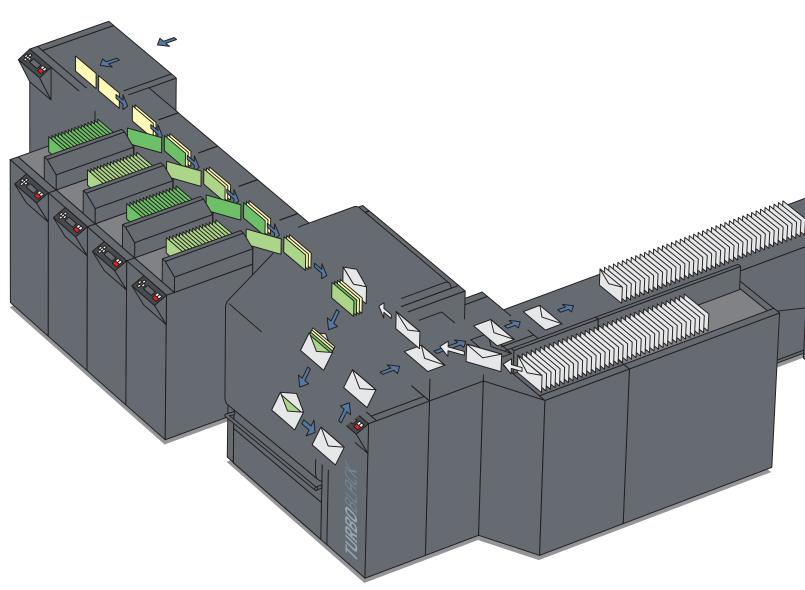


Service

are

Sof

# **Technical Data**



Max. performance			
C6, B6, B6+, DL, C6/5 #7 3/4, #10	Config. I - III up to 26,000 env/h	C5, 6 x 9	up to 22,000 env/h
	Config. IV up to 22,000 env/h		
Enclosures			
Max. number	14 enclosure feeders		
Width	125 mm - 220 mm	Height	70 mm - 153 mm
Thickness	0.06 mm - 2 mm	Paper weight	60 - 160 g/m²

Width	160 mm - 248 mm	
Height	90 mm - 162 mm	
Height		

## BÖWE SYSTEC 57



Feeder capacity	approx. 2,700 envelopes
Paper weight	75 - 100 g/m²

BÖWE SYSTEC 2013/2014 Card Logistics and Mailing Options for Inserting and Card Mailing Self-Mailing Sorting 9 Ser